ANT-127-002

10 dBi Omni-Directional 4G/5G Fiberglass Antenna



Applications

- 4G/LTE & 5G Sub-6 Routers & Modems
- · Cellular Amplifiers
- Signal Challenged Locations Requiring High Gain Omni-Directional Antennas
- Pole & Wall Mount Options



Product Features

- Compatible with most Cellular Modems/Routers
- Compatible with all 4G/LTE & 5G Sub-6 Networks
- Integrated N Female Connector
- · No Ground Plane Required
- White Polyurethane Coated Fiberglass
- 24 inches Tall

Ordering Information

Part No.	Description
ANT-127-002	Proxicast High Gain 10 dBi 4G/5G Omni-Directional Pole/Wall Fixed Mount Fiberglass Outdoor Antenna

General Description

Proxicast's 24 inch easy-to-install permanent mount omni-directional antenna improves transmit and receive signals for all 4G/LTE and sub-6 GHz 5G frequencies on Verizon, AT&T, T-Mobile, US Cellular, Bell Mobility, Rogers, Telus, Sasktel, Telcel, Movistar, Digicel and many other cellular operators worldwide.

The omni-directional design provides high gain without the cellular tower location and alignment hassles of directional antennas.

Its gloss white finish blends into any environment and makes it ideal for many outdoor applications, including building rooftops, utility poles, surveillance trailers, well sites, remote telemetry units, meters, homes and offices.

With the appropriate adapter cable (not included), this antenna is compatible with Mi-Fi Hotspots, external 4G/5G cellular modems, routers and signal amplifiers from companies such as CalAmp, Cisco, Cradlepoint, Digi, Inseego, MoFi, Netgear, Pepwave, Proxicast, Sierra Wireless, SureCall, Wilson and ZTE.

For MIMO applications use 2 identical antennas. Proxicast's XBOOM Cross-Over Bracket (ANT-800-XB1) makes it easy to mount 2 antennas on a single vertical mast.

- 1 of 10 -

Data Sheet: Rev C 03/01/23

© Copyright Proxicast, LLC. All rights reserved.

Disclaimer: Subject to change without notice

ANT-127-002

10 dBi Omni-Directional 4G/5G Fiberglass Antenna



Electrical Specifications

Parameter	Rating
Frequency Range	600 – 6000 MHz
Peak Gain	10 dBi
VSWR	≤ 3:1 in band
Input Impedance	50 Ohm
Polarization	Vertical
Max Input Power	100 W
DC Grounded	No
Ground Plane	Not Required

Mechanical Specifications

Parameter	Rating
Connector Type	N Female (jack) integrated into base of antenna
Length	25.6 in / 650 mm with bracket: 27.5 in / 700 mm
Diameter	.98 in / 25 mm
Weight	1.3 lbs / 0.59 kg
Materials	UV stabilized polyurethane coated fiberglass, stainless, steel, aluminum - RoHS compliant
Antenna Color	Gloss White
Operating Temperature	-50°C to +70°C
Mounting	Pole/Wall Mount via integrated bracket (2.0" dia. U-bolt included)

Operation of this device outside the parameter ranges given above may cause permanent damage.

Data Sheet: Rev C 03/01/23 -2 of 10 - Disclaimer: Subject to change without notice

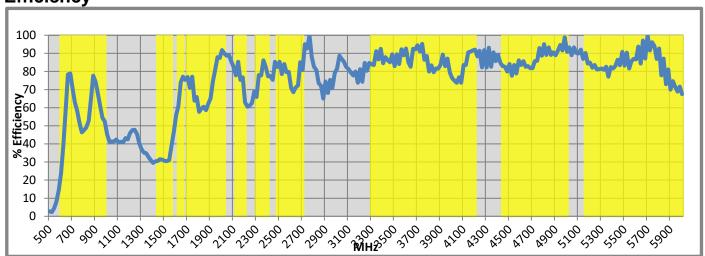


Electrical Characteristics

VSWR



Efficiency

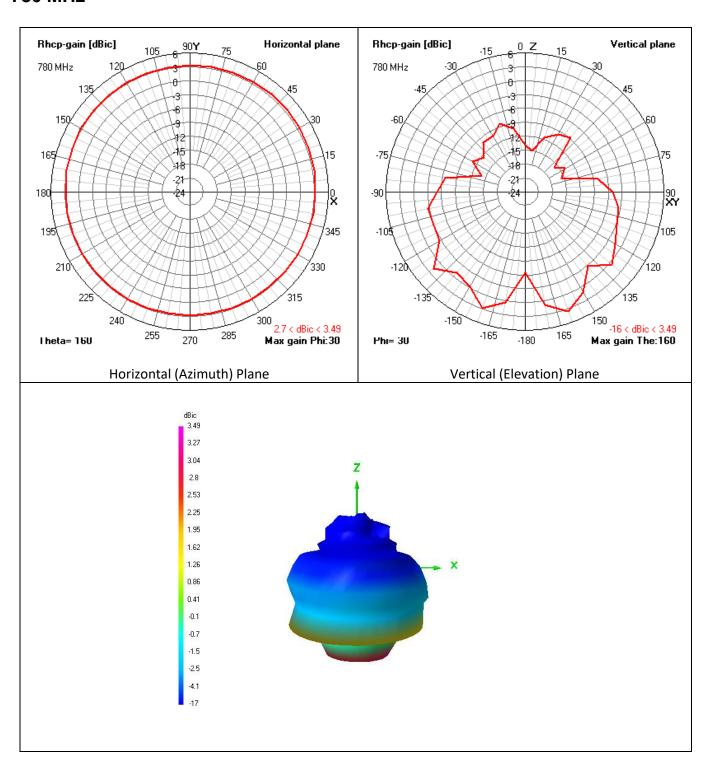


-3 of 10 -

Highlighted areas represent the primary 3G/4G/LTE frequency bands.



780 MHz



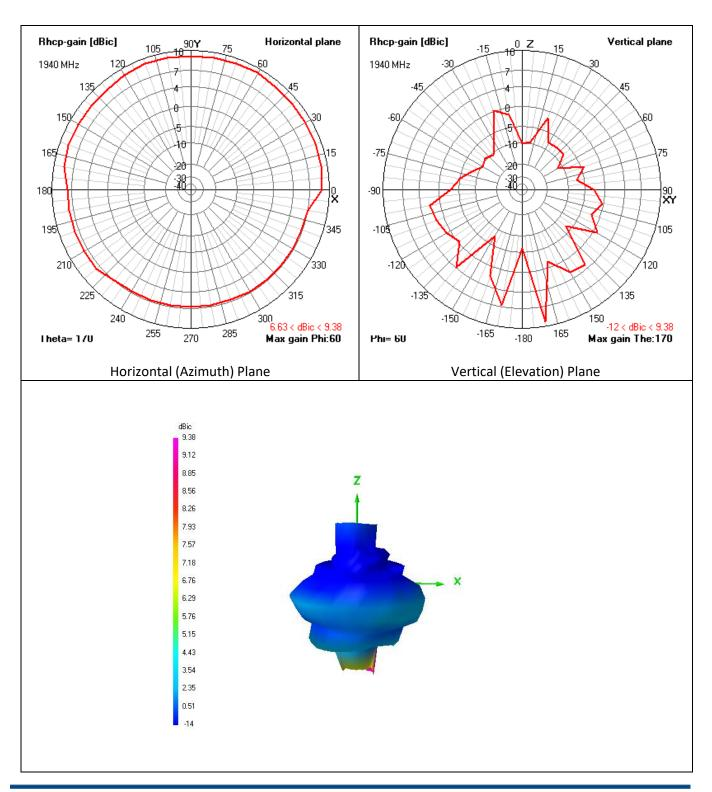
-4 of 10 -

Data Sheet: Rev C 03/01/23 © Copyright Proxicast, LLC. All rights reserved.

Disclaimer: Subject to change without notice



1940 MHz



-5 of 10 -

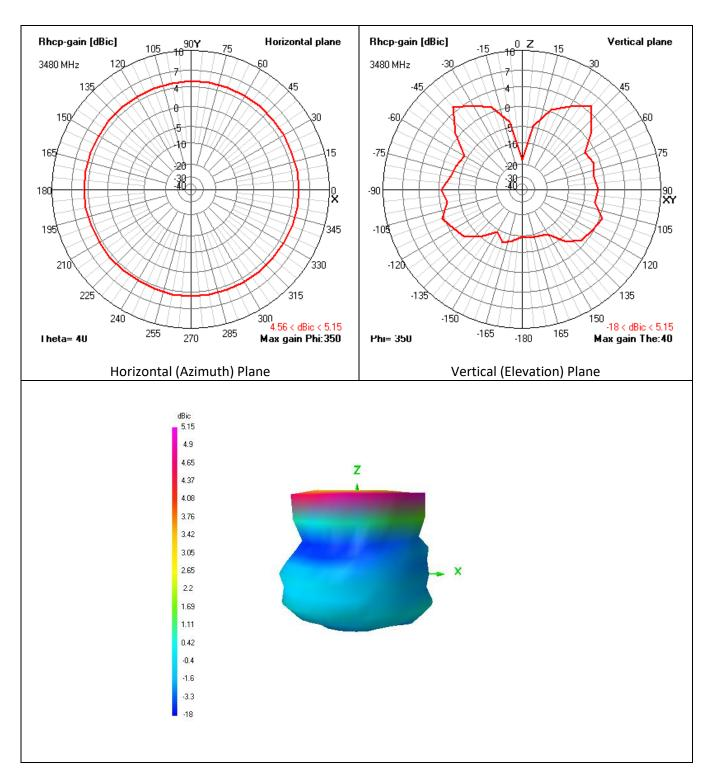
Data Sheet: Rev C 03/01/23

Disclaimer: Subject to change without notice

© Copyright Proxicast, LLC. All rights reserved.



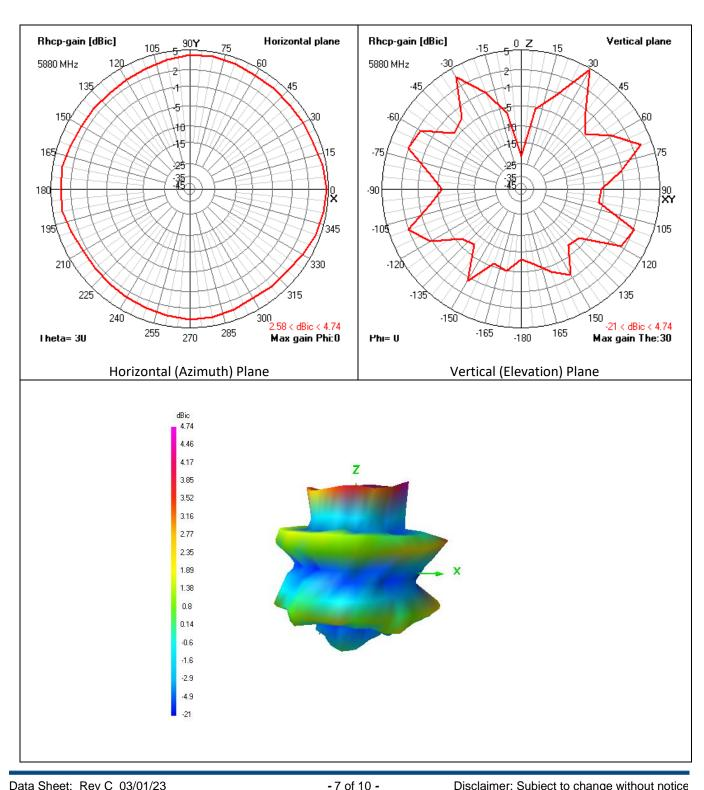
3480 MHz



-6 of 10 -



5880 MHz



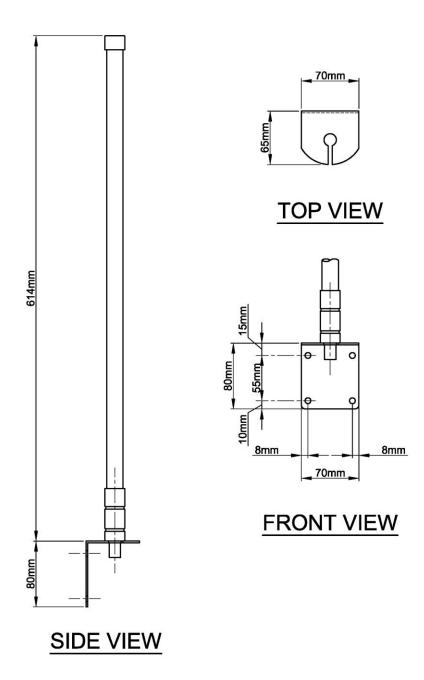
Data Sheet: Rev C 03/01/23 © Copyright Proxicast, LLC. All rights reserved. Disclaimer: Subject to change without notice

www.proxicast.com • 1-877-777-7694



Mechanical Dimensions

Dimensions in millimeters





Additional Product Images



- 9 of 10 -

ANT-127-002

10 dBi Omni-Directional 4G/5G Fiberglass Antenna



Installation Instructions

- Orient antenna vertically
- Position away from:
 - CRT/TVs
 - Lighting fixtures & motors
 - Other antennas & wireless devices
 - Low-E or tinted/coated windows
 - Large vertical metal or concrete objects
- · Mount as high as possible
- Weather seal outdoor coax connections
- Fully tighten coax connector to antenna connector
- Install in-line lightning protection if required by local building, fire, insurance or safety codes
- Use 2 identical antennas if modem supports diversity or MIMO

Contact Information

For the latest specifications, additional product information, worldwide sales and information about Proxicast:

Web: <u>www.proxicast.com</u> Tel: 1-877-777-7694

Email: sales@proxicast.com 1-412-213-2477

Proxicast • 312 Sunnyfield Drive, Suite 200 • Glenshaw, PA 15116 USA

For technical questions and application information:

Email: support@proxicast.com

Important Notice

The information contained herein is believed to be reliable. Proxicast makes no warranties regarding the information contained herein. Proxicast assumes no responsibility or liability whatsoever for any of the information contained herein. Proxicast assumes no responsibility or liability whatsoever for the use of the information contained herein. The information contained herein is provided "AS IS, WHERE IS" and with all faults, and the entire risk associated with such information is entirely with the user. All information contained herein is subject to change without notice.

The information contained herein or any use of such information does not grant, explicitly or implicitly, to any party any patent rights, licenses, or any other intellectual property rights, whether with regard to such information itself or anything described by such information. Proxicast products are not warranted or authorized for use as critical components in medical, life-saving, or life-sustaining applications, or other applications where a failure would reasonably be expected to cause severe personal injury or death.

Data Sheet: Rev C 03/01/23 -10 of 10 - Disclaimer: Subject to change without notice